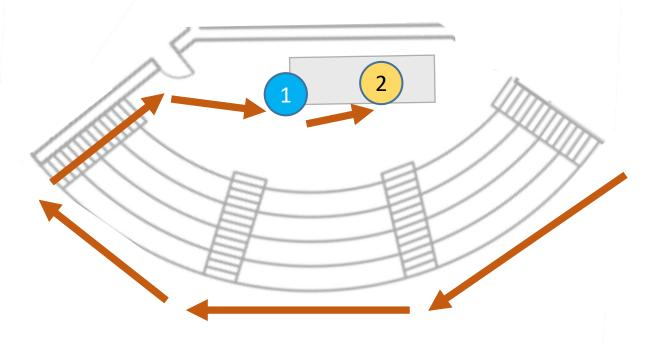
141 Loomis – Check in



- Follow the Arrows to the Front
 - 1 Check in (w/ your Illinois ID)
 - 2 Get your test + scantron card

Then, find a seat (only use every other seat)

At your seat

- Don't start the exam yet!
- Follow the first 2 pages of instructions on the exam packet
- Put away everything except:
 - Pencil/pen
 - calculator

Wait for proctors to tell you to start.

141 Loomis – Start the exam

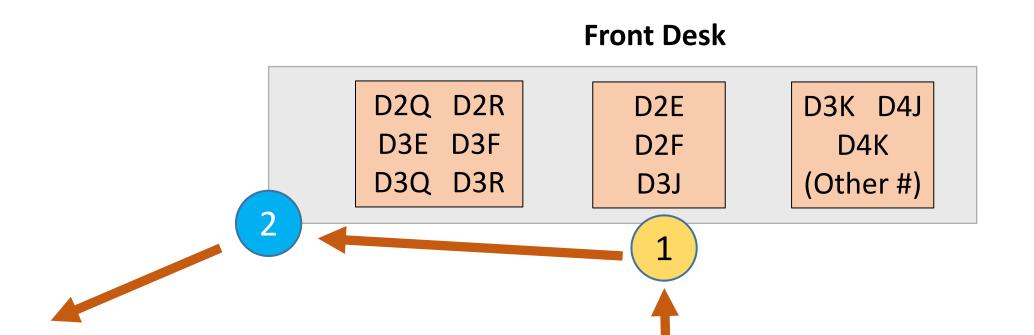
- 3 hours.
- We should not be able to see/hear your phone.
- Write out your work on the exam packet.
 - Please circle your MC answers in the exam packet also as a backup.

- Tips:
 - Don't panic!
 - Read the entire question carefully.

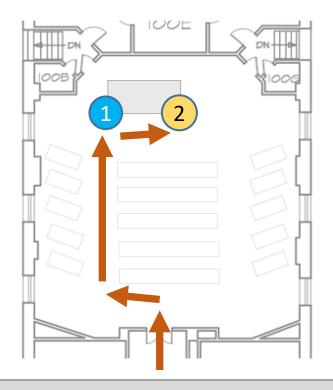
141 Loomis – Check out

Check that you filled out the scantron + top of the exam packet.

- 1 Front desk: Find your discussion section #, hand in scantron + exam packet.
- 2 Check out (w/ your Illinois ID)



100 Gregory Hall – Check in



- Follow the Arrows to the Front
 - 1 Check in (w/ your Illinois ID)
 - 2 Get your test + scantron card

Then, find a seat (only use every other seat)

At your seat

- Don't start the exam yet!
- Follow the first 2 pages of instructions on the exam packet
- Put away everything except:
 - Pencil/pen
 - calculator

Wait for proctors to tell you to start.

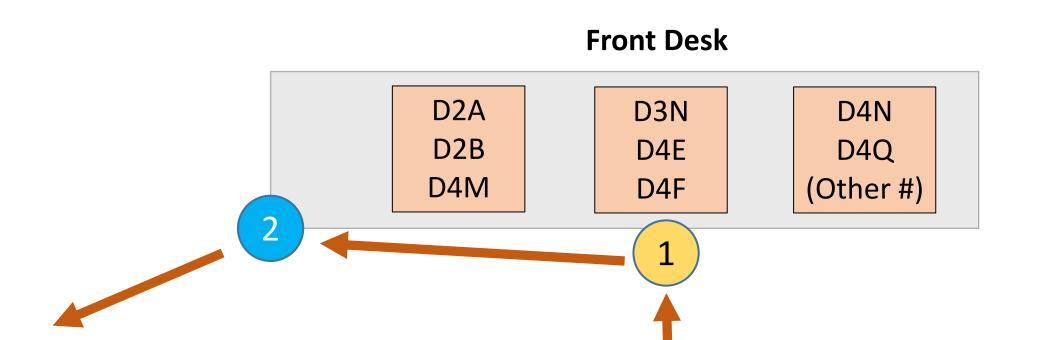
100 Gregory Hall – Start the exam

- 3 hours.
- We should not be able to see/hear your phone.
- Write out your work on the exam packet.
 - Please circle your MC answers in the exam packet also as a backup.
- Tips:
 - Don't panic!
 - Read the entire question carefully.

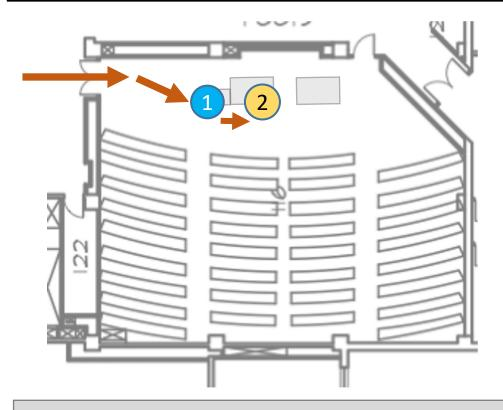
100 Gregory Hall – Check out

Check that you filled out the scantron + top of the exam packet.

- 1 Front desk: Find your discussion section #, hand in scantron + exam packet.
- 2 Check out (w/ your Illinois ID)



116 Roger Adams – Check in



- Follow the Arrows to the Front
 - 1 Check in (w/ your Illinois ID)
 - 2 Get your test + scantron card

Then, find a seat (only use every other seat)

At your seat

- Don't start the exam yet!
- Follow the first 2 pages of instructions on the exam packet
- Put away everything except:
 - Pencil/pen
 - calculator

Wait for proctors to tell you to start.

116 Roger Adams – Start the exam

- 3 hours.
- We should not be able to see/hear your phone.
- Write out your work on the exam packet.
 - Please circle your MC answers in the exam packet also as a backup.
- Tips:
 - Don't panic!
 - Read the entire question carefully.

116 Roger Adams – Check out

Check that you filled out the scantron + top of the exam packet.

- 1 Front desk: Find your discussion section #, hand in scantron + exam packet.
- 2 Check out (w/ your Illinois ID)

